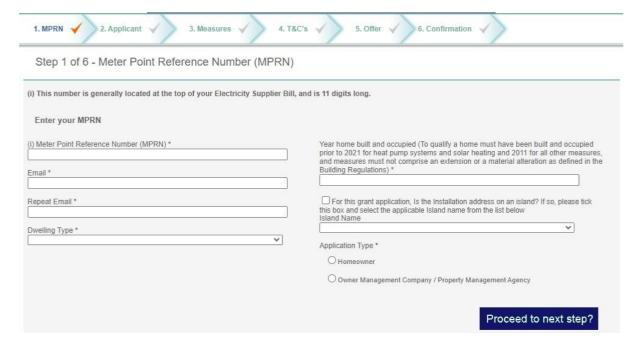
Guidance for online SEAI grant applications

Step 1 MPRN: Fill in the details required below, then proceed to next step

Tip: Cavity Wall & Attic/Roof Insulation grants apply to homes built Prior to 2011



Step 2 Applicant: Fill in the details required below, then proceed to next step

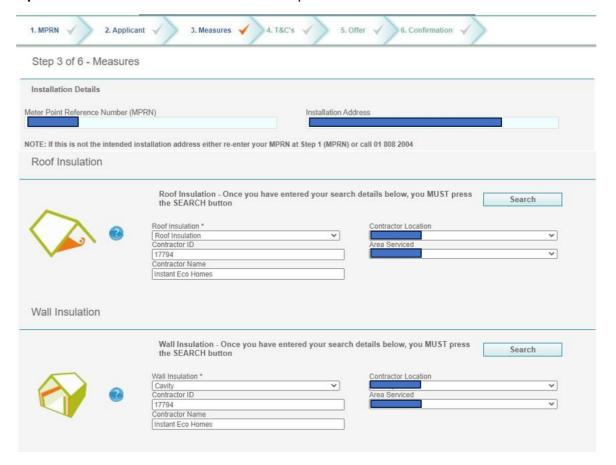


Step 3 Measures: Choose the upgrade measures you require and enter our Contractor details

Tip: Roof Insulation = Attic Insulation Upgrade

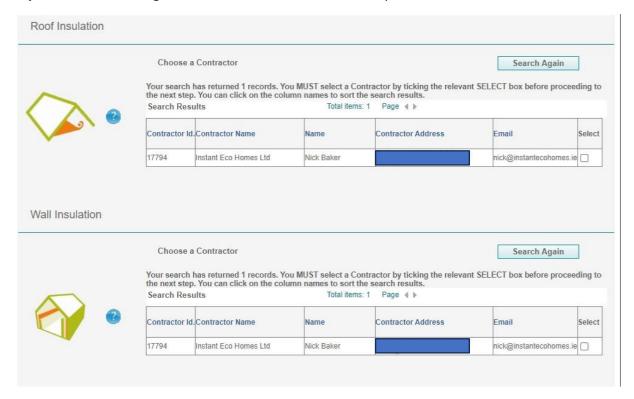
Tip: Choose CAVITY from the wall insulation drop down bar

Tip: Enter our Contractor ID - 17794 **ONLY** then press the SEARCH Button

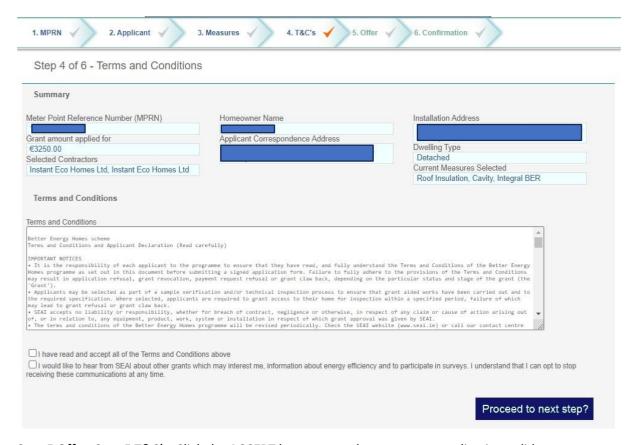


After you submit **SEARCH** the below page will apppear; Continue by ticking the **SELECT** box on the right hand side of the table for each insulation measure you choose.

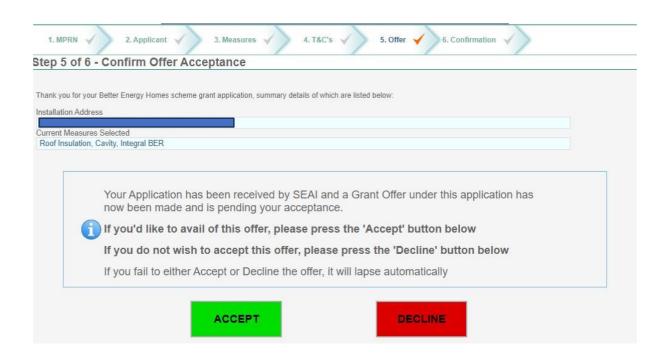
Tip: A BER assessment grant of €50 will be added automatically



Step 4 T&C's: Read the T&C's and accept by ticking the box below, then proceed to next step



Step 5 Offer: Step 5 T&C's: Click the ACCEPT button to make your grant application valid



Step 6 Confirmation: Congratulations you have now activated your SEAI Grant and will receive your documenttation in the post in the coming days

